
Year 4 w/c 22nd June



Partes de la casa



Clap the syllables as you read. Teach somebody in your family the Spanish names for parts of the house.





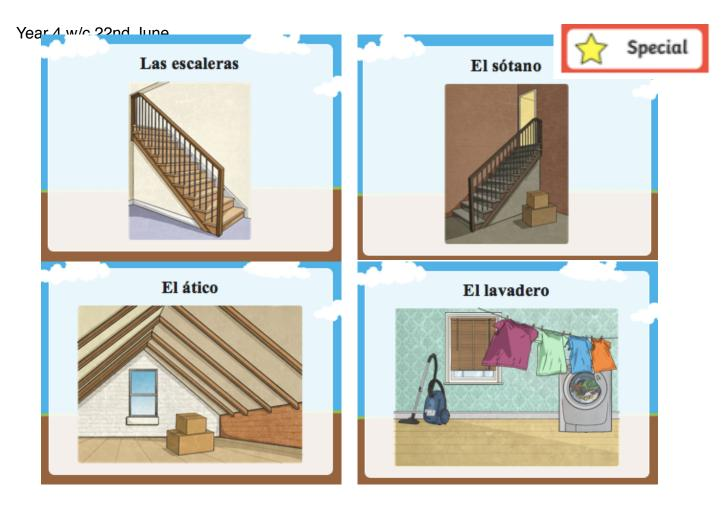






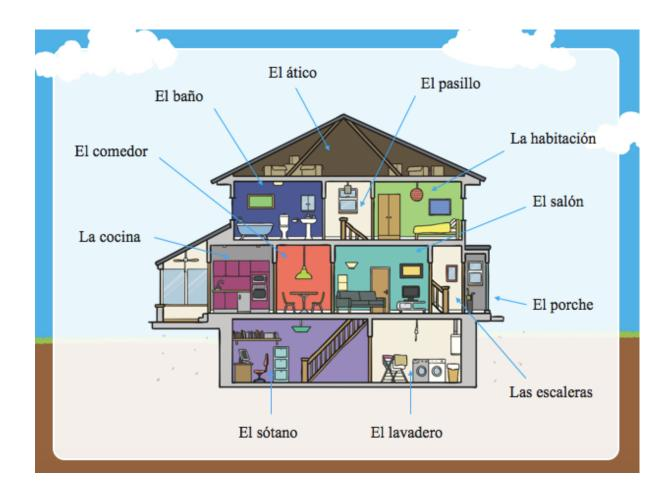







What are the parts of your house or flat?
Can you run to each room and shout the name in Spanish 3 times whilst hopping?

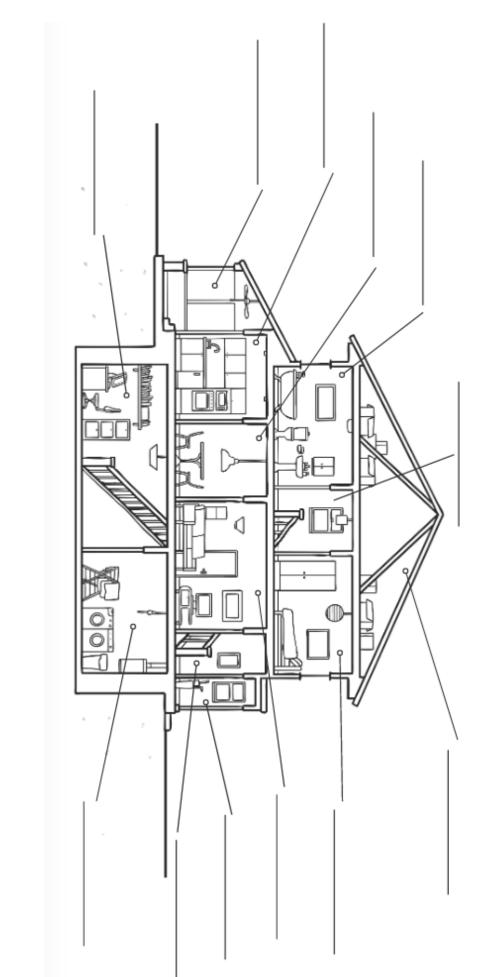
Make a label and blue-tack the Spanish name for each room onto the door.






## Las Partes De La Casa


Completa las partes de la casa usando el vocabulario de la caja



						Y
El lavadero	Las escaleras	El salón	El porche	El ático	La habitación	ear
El comedo	La terraza acristalada	El baño	El pasillo	La cocina	El sótano	4 w/



## **SPARE PAGE**



## PE Rainy Day Bingo.

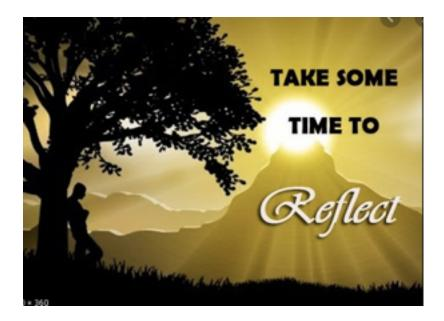
- Cut out the cards and shuffle them.
- Make sure your space is clear.
- Put on your PE kit trainers and stretchy clothes.
- Right let's go!

- 1. Pick a card and do that action 10 times. e.g. Skip ten times
- 2. Count to 20 for a rest.
- 3. Now pick another card do that 10 times!
- 4. Take a 20 count rest.

Keep going until you've done all of the cards, then have a drink.

Shuffle and start again if you're not tired yet!





SPARE PAGE



## Learn to manage your emotions! Grow and shrink emotions!

https://family.gonoodle.com/activities/emotions-grow-and-shrink



Write a Prayer below











	TAKE SOME
(Veren	TIME TO
	Reflect
a designation of the second	

This week I learned	

My favourite activity was
because
I did really well with
I could get better with
To improve, I could try